

WHY BELGARD®?

Our purpose is to make outside your kind of beautiful. This goes beyond turning creativity and craftsmanship into lasting outdoor spaces. It means bringing your vision to life, together. Because with Belgard, you get more than just beautiful products, you get a partner to help you every step of the way.

INSPIRATION. Ignite your creativity with our online visualizer tool—designed to help you explore and experiment with different styles and design principles.

Visit: Belgard.com/Seeit

EXPERTISE. Our network of Belgard Authorized Contractors are ICPI* trained and must pass specific Belgard requirements to deliver superior craftsmanship, ensuring your outdoor space features only the most contemporary work.

*Interlocking Concrete Pavement Institute

Find a contractor: Belgard.com/Locator

PEACE OF MIND. Not only do we stand behind our products with a lifetime limited warranty, but Belgard is also the only hardscapes company backed by the Good Housekeeping Seal for quality and assurance.

Visit: Belgard.com/GHseal and Belgard.com/Warranty

FLEXIBILITY. We offer same-as-cash financing options and payment plans to help you realize your vision on your budget. Belgard Preferred Payment is available through select Belgard Authorized Contractors and Dealers.

Visit: Belgard.com/BPP



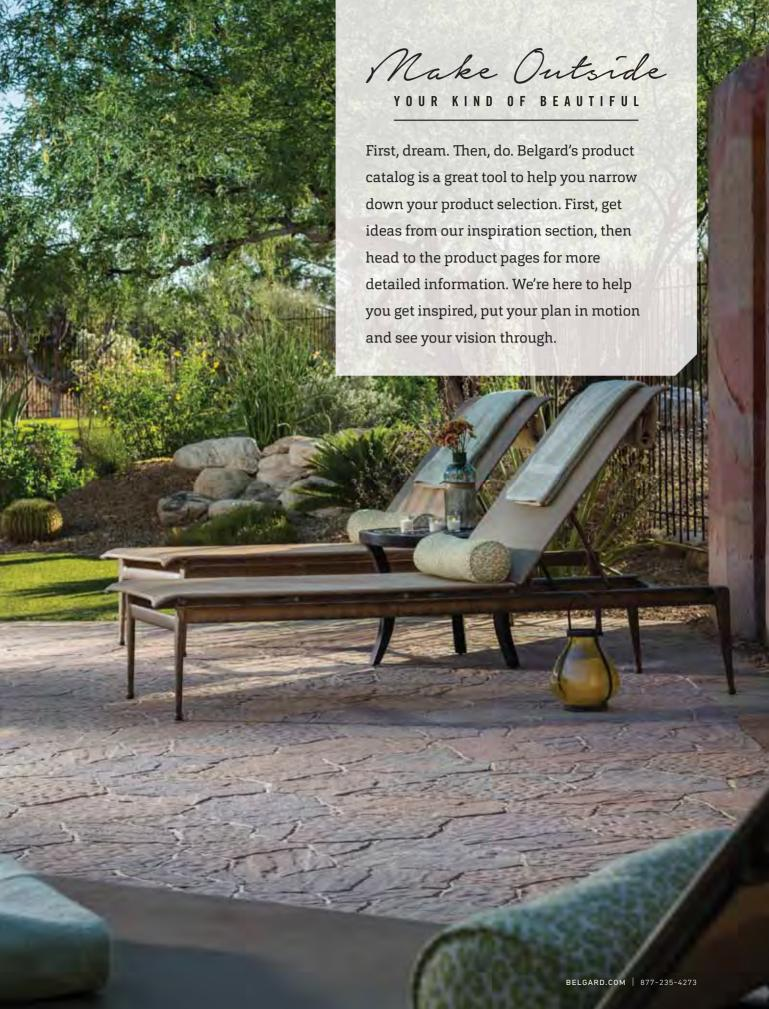






Table of Contents

NEW & INNOVATIVE PRODUCTS
INSPIRATION
PAVERS42
PERMEABLE PAVERS74
PORCELAIN PAVERS
SPECIAL ORDER PORCELAIN PAVERS 96
WALLS114
COPING, EDGERS, STEPS & VENEERS140
BORDERS & BANDING148
OUTDOOR KITCHENS & FIRE FEATURES150
ACCESSORIES158
ACCESSORIES

Start Dreaming

Belgard* is a place where the outdoors is always beautiful. Where the smiles never stop. Since 1995, our locally made and nationally backed products have transformed thousands of properties across North America.




Noon (For full product details, see page 86) Daylight

NOON, MIRAGE® PRODUCT


With the appearance of reclaimed wood, the Noon family of porcelain pavers truly brings the inside to the outdoor living space. Available in four colors and two plank sizes, Noon is available to be mixed and matched to create a distinctive outdoor environment.

WHAT IS A PORCELAIN PAVER?

Mirage porcelain pavers have a similar look to indoor tiles, but are thicker and more durable. Indoor flooring tile is typically about 1/2 inch thick, whereas Mirage pavers are available in 3/4 inch thickness for patios and walkways and 1-1/4 inch thickness for driveways. More economical than natural stone, Mirage has a non-slip surface and won't absorb stains like travertine. Mirage is also resistant to breakage, fading, and the corrosive effects of rain, pool chemicals, deicing salts, and other chemical agents.



Esprit (For full product details, see page 82)



CATALINA SLATE™

The Catalina collection's crisp, clean lines and natural slate texture create a contemporary feel that's both eyepleasing and comfortable. Perfect for high-traffic, pedestrian areas, the modular system offers superb design flexibility and ease of installation, with a multitude of possible laying patterns.

Catalina Slate (For full product details, see page 50)



TANDEM® WALL (SHOWN ABOVE LEFT)

A revolutionary, new wall system that provides the appearance of natural stone and will complement any hardscape. The innovative, versatile Tandem Wall system can be used to create attractive curved or straight retaining and freestanding landscape walls.

ANCHOR DIAMOND 9D (SHOWN ABOVE RIGHT)

Anchor Diamond 9D's bold look and easy installation make it a favorite for residential wall projects. Its rough-hewn face lends versatility to any landscape environment. Diamond 9D's original rear-lip locator ensures fast, accurate installation. Plus, the system is topped with a coordinating cap unit.

BORDEAUX™ MIDNIGHT (SHOWN OPPOSITE)

The Bordeaux line of outdoor living elements features a natural stacked-stone design fireplace, grill island and a brick oven. The Midnight Gray accents provide a modern and contemporary feel while complimenting existing color palettes in any outdoor space. Bring living outdoors with the Bordeaux product line and make outside your kind of beautiful.



Bordeaux (For full product details, see page 152) Sienna & Midnight



LAGUNA™ COPING

Laguna coping is a modern, sleek coping specifically designed for pools and treads to provide a contemporary look. With its rounded edge and smooth finish, it's the ideal finishing touch for your next project.



Laguna Coping (For full product details, see page 144) Alpine Grey





Patios
























Outdoor Kitchens & Fire Features





Lafitt Rustic Slab (page 62) Toscana











Pool Decks






















Walkways












Driveways



















Freestanding Walls & Retaining Walls












SELECT

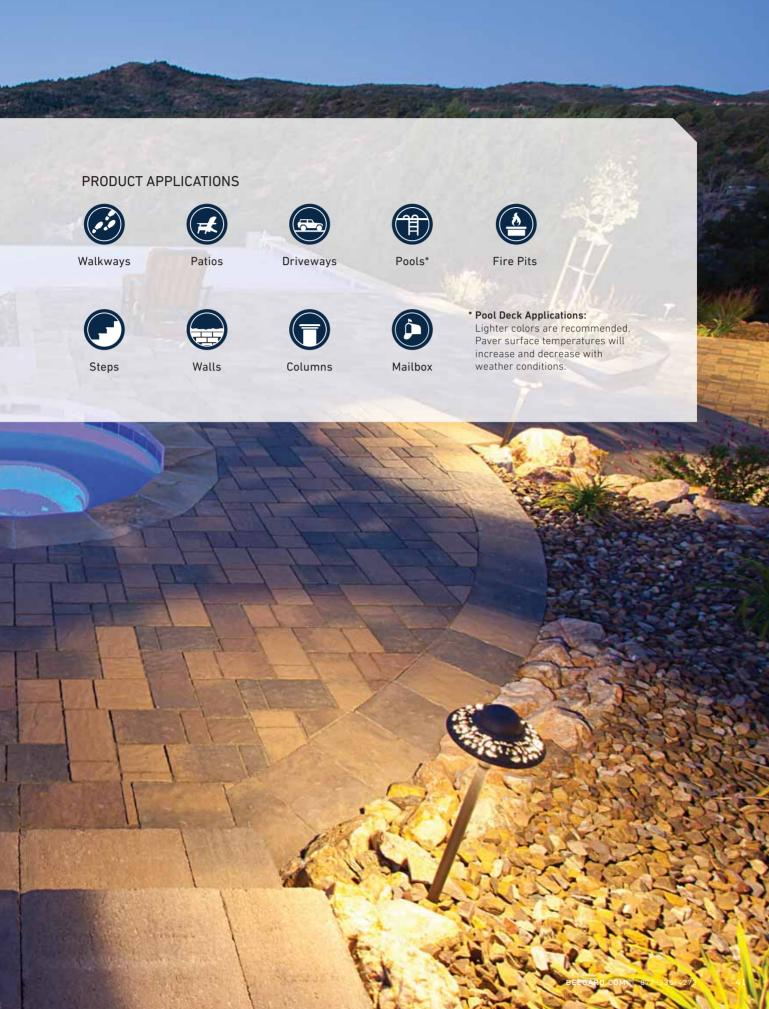
FIND YOUR PERFECT PRODUCT.

Whether you're looking to add some old world charm to your patio or contemporary flare to your walkway, Belgard® offers a variety of pavers in endless styles, shapes colors and textures. You're sure to find something that fits your lifestyle.

- PAVERS
- WALLS
- COPING
- EDGERS

- STEPS
- OUTDOOR KITCHENS
- FIRE FEATURES
- ACCESSORIES









Pave the Way to Perfection.

Capture old-world charm or communicate contemporary flair Belgard® pavers are strong, durable and eco-friendly, helping you create a lasting outdoor personality.

	Bergerac [®]	. 44
	Cambridge Cobble® & Cambridge Cobble® Circle	. 46
	Cambridge Cobble® Overlay Paver Tile	. 48
NEW!	Catalina Slate™	. 50
	Catalina Stone™	. 52
	Catalina Stone™ Overlay	. 54
	Dublin Cobble® & Dublin Cobble® Circle	. 56
	Holland Stone	. 58
	Lafitt® Grana Slab	.60
	Lafitt® Rustic Slab	.62
	Mega-Arbel® & Mega-Arbel® Patio Slab	.64
	Mega-Bergerac®	.66
	Mega-Lafitt™	. 68
	Old World Paver™	.70
	Urbana® Stone	.72



BERGERAC®

PAVER

APPLICATIONS











AVAILABLE COLORS







Sierra







Victorian

SHAPES & SIZES

3-PIECE MODULAR





 $7\frac{1}{16} \times 3\frac{9}{16} \times 2\frac{3}{8}$ $7\frac{1}{16} \times 7\frac{1}{16} \times 2\frac{3}{8}$



7 1/16 x 10 5% x 2 3/8

LARGE SQUARE



10 % x 10 % x 2 %



APPLICATIONS

CAMBRIDGE COBBLE® & CAMBRIDGE COBBLE® CIRCLE









PAVER

AVAILABLE COLORS







Bella



Toscana

SHAPES & SIZES

SQUARE

RECTANGLE

LARGE RECTANGLE







6 x 6 x 2 3/8

6 x 9 x 2 3/8

9 x 12 x 2 3/8

2-PIECE MODULAR





6 x 6 x 2 3/8

CIRCLE KIT



6 x Variable x 2 3/8



APPLICATIONS

CAMBRIDGE COBBLE® OVERLAY PAVER TILE







PAVER



AVAILABLE COLORS







Noce*



Sierra



Toscana

SHAPES & SIZES

SQUARE



6 x 6 x 13/16

RECTANGLE



6 x 9 x 13/16

COPING



 $3\frac{1}{2} \times 12 \times 1\frac{3}{16} \times 4\frac{1}{4}$



CATALINA SLATE™*

PAVER

APPLICATIONS










NEW IN 2017



^{*} COMING SOON! Please consult with your sales representative for color availability.

SHAPES & SIZES

3-PIECE MODULAR







6 x 3 x 2 3/8

6 x 9 x 2 3/8

3-PIECE STONE








12 x 6 x 2 3/8

12 x 6 x 2 3/8

12 x 12 x 2 3/8



CATALINA STONE™

PAVER

APPLICATIONS









AVAILABLE COLORS







Rio



Sierra



Toscana

SHAPES & SIZES

1-PIECE STONE



6 x 9 x 2 3/8

2-PIECE COMBO



6 x 3 x 2 3/8



6 x 6 x 2 3/8

1-PIECE STONE




6 x 12 x 2 3/8

1-PIECE STONE



12 x 12 x 2 3/8



CATALINA STONE™ OVERLAY

APPLICATIONS







PAVER



AVAILABLE COLORS







Rio







Toscana

SHAPES & SIZES

1-PIECE STONE



6 x 9 x 1 3/16

2-PIECE COMBO



6 x 3 x 1 3/16





DUBLIN COBBLE® & DUBLIN COBBLE® CIRCLE

APPLICATIONS









PAVER

AVAILABLE COLORS







Toscana

Victorian

SHAPES & SIZES

MEDIUM & SMALL UNITS



3 x 6 x 2 3/8





6 x 9 x 2 3/8

LARGE SQUARE



CIRCLE KIT











5 % x Variable x 2 %



HOLLAND STONE

PAVER

APPLICATIONS











AVAILABLE COLORS



Charcoal

Red









Sierra



Fuego

SHAPES & SIZES

60MM HOLLAND STONE


80MM HOLLAND STONE*







^{*} SPECIAL ORDER ONLY. Allow for lead time. Check with your local provider for details.



LAFITT® GRANA SLAB


PAVER

APPLICATIONS









AVAILABLE COLORS







Rio





Toscana

SHAPES & SIZES

3-PIECE MODULAR







14 % x 7 % x 2

14 % x 14 % x 2

14 % x 22 % x 2



LAFITT® RUSTIC SLAB


PAVER

APPLICATIONS









AVAILABLE COLORS







Noce







Toscana

SHAPES & SIZES

3-PIECE MODULAR








 $14 \% \times 7 \% \times 2$

14 % x 14 % x 2

14 % x 22 5/16 x 2



MEGA-ARBEL® & MEGA-ARBEL® PATIO SLAB

APPLICATIONS










PAVER



AVAILABLE COLORS







Polymeric sand recommended for this product.

SHAPES & SIZES

MEGA-ARBEL 80MM*




MEGA-ARBEL PATIO SLAB 60MM**

Sierra



^{* 80}MM AVAILABLE, SPECIAL ORDER ONLY.

^{**} Mega-Arbel Patio Slab nor recommended for driveway applications.



MEGA-BERGERAC®

PAVER

APPLICATIONS









SPECIAL ORDER



AVAILABLE COLORS



Bella*



Sierra*



Toscana*



Victorian*

SHAPES & SIZES

3-PIECE MODULAR









 $14\ ^{3}\!\!/_{16}\ x\ 14\ ^{3}\!\!/_{16}\ x\ 3\ ^{1}\!\!/_{8}$

LARGE SQUARE



MEGA-LAFITT™

PAVER

APPLICATIONS











AVAILABLE COLORS





Toscana

SHAPES & SIZES

3-PIECE MODULAR









10 ½ x 10 ½ x 3 ½ 10 ½ x 15 ¾ x 3 ⅓


LARGE SQUARE



 $10\frac{1}{2} \times 15\frac{3}{4} \times 3\frac{1}{8}$

10 % x 5 % x 3 %

^{*} SPECIAL ORDER ONLY. Allow for lead time. Check with your local provider for details.



OLD WORLD PAVER™

PAVER

APPLICATIONS










SPECIAL ORDER



AVAILABLE COLORS



Smokey Mountain*



Toscana*

SHAPES & SIZES


3-PIECE MODULAR







 $5 \frac{1}{8} \times 7 \frac{3}{4} \times 3 \frac{1}{8}$ $5 \frac{1}{8} \times 10 \frac{1}{4} \times 3 \frac{1}{8}$ $5 \frac{1}{8} \times 12 \frac{13}{16} \times 3 \frac{1}{8}$



URBANA® STONE

PAVER

APPLICATIONS











AVAILABLE COLORS







Rio*







Toscana

SHAPES & SIZES

3-PIECE MODULAR**







7 % x 11 13/16 x 2 3/8


LARGE SQUARE**



11 $^{13}\!/_{16}$ x 11 $^{13}\!/_{16}$ x 2 $^{3}\!/_{8}$

 $7 \ \% \ x \ 3 \ ^{15}\!\!/_{16} \ x \ 2 \ \% \qquad 7 \ \% \ x \ 7 \ \% \ x \ 2 \ \%$







Be Water Wise & House Proud.

Eliminate standing water, reduce erosion and lower water demand with Belgard® Permeable Pavers.

Our permeable pavers filter and direct storm water, benefiting you and your community.

Aqua Roc™	II	76
Turfstone™		77



AQUA ROC™ II

PERMEABLE PAVER

Permeable Pavers allow the movement of stormwater through the surface, reducing runoff and improving water quality by filtering pollutants. Learn more at Belgard.com/permeable.

APPLICATIONS









SPECIAL ORDER



Please consult with your sales representative for color availability.

SHAPES & SIZES

AQUA ROC II*



 $4 \frac{1}{2} \times 9 \times 3 \frac{1}{8}$

^{*} SPECIAL ORDER ONLY. Allow for lead time. Check with your local provider for details.

$TURFSTONE^{\scriptscriptstyle\mathsf{TM}}$

PERMEABLE PAVER

Permeable Pavers allow the movement of stormwater through the surface, reducing runoff and improving water quality by filtering pollutants. Learn more at Belgard.com/permeable.

APPLICATIONS









AVAILABLE COLORS




SHAPES & SIZES

TURFSTONE



23 % x 15 % x 3 %





Belgard® is excited to off an exclusive product collections to the versatile line of outdoor paving materials. Mirage® Porcelain Pavers are authentic Italian designed porcelain pavers that meet the most aggressive durability standards. Porcelain pavers can be used in a variety of applications – from creative walkways, contemporary pool surrounds and gorgeous patio areas.

	Ardesie	80
	Esprit	82
	Na.Me	
NEW!	Noon	86
	Quarziti 2.0	88
	Stones 2.0	90
	Sundeck	92
	UNICO	



V1: Uniform appearance







ARDESIE

STONE FINISH

APPLICATIONS











Spacers are recommended for all porcelain paver installations.



AVAILABLE COLORS

PLEASE NOTE: For vehicular applications, must be a mortar install over a concrete slab.



African Stone AD 03 NAT*



Black Reef AD 04 NAT**



Island AD 02 NAT



Shore AD 01 NAT**



Vulcan AD 05 NAT

SHAPES & SIZES



23.54 x 23.54 x ³/₄



12.99 x 23.54 x ³/₄




18 x 4.125 x ³/₄

^{*} African Stone available in Rift.

^{**} SPECIAL ORDER, AD 01, AD 04

^{***} SPECIAL ORDER ONLY: AD 03, AD 04

^{****} See page 147 for more information



ESPRIT

APPLICATIONS










STONE FINISH



Spacers are recommended for all porcelain paver installations.



AVAILABLE COLORS



PLEASE NOTE: For vehicular applications, must be a mortar install over a concrete slab.




Cremo Delicato EP 01 ST



Crema Luna EP 04 ST



Lagos Grey EP 03 ST




Pieyra Piasentina EP 02 ST

SHAPES & SIZES



23.54 x 23.54 x ³/₄



NA.ME

STONE FINISH

APPLICATIONS











Spacers are recommended for all porcelain paver installations.

AVAILABLE COLORS


PLEASE NOTE: For vehicular applications, must be a mortar install over a concrete slab.








Gris Beige NE 31 ST*




Jura Beige NE 10 ST





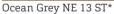



Noir Beige NE 30 ST



Noisette Beige NE 32 ST*







Swiss Grey NE 20 ST

SHAPES & SIZES



23.54 x 23.54 x ³/₄



17.64 x 35.35 x 3/4



NOON

WOOD FINISH

APPLICATIONS











NEW IN 2017



AVAILABLE COLORS

PLEASE NOTE: For vehicular applications, must be a mortar install over a concrete slab.



Charcoal NN 05 NAT



Daylight NN 01 NAT



Ember NN 02 NAT



Honey NN 03 NAT

SHAPES & SIZES







 $7.80 \times 47.17 \times {}^{3}/_{4}$



11.73 x 47.17 x 3/4



QUARZITI 2.0



APPLICATIONS







STONE FINISH



Spacers are recommended for all porcelain paver installations.



AVAILABLE COLORS

PLEASE NOTE: For vehicular applications, must be a mortar install over a concrete slab.




Glacier QR 01 NAT



Mantle QR 05 NAT



Mountains QR 02 NAT



River QR 04 NAT



Waterfall QR 03 NAT

SHAPES & SIZES





MODULAR*







RIFT***

23.54 x 23.54 x ³/₄

11.73 x 23.54 x ³/₄ 17.64 x 35.35 x ³/₄**

23.54 x 35.35 x 3/4

18 x 4.125 x ³/₄

^{***} See page 147 for more information



STONES 2.0

APPLICATIONS









STONE FINISH




Spacers are recommended for all porcelain paver installations.



AVAILABLE COLORS


PLEASE NOTE: For vehicular applications, must be a mortar install over a concrete slab.



Chambrod SO 05 ST



Pierre Bleue SO 10 ST



Pierre Bleue Sablée SO 11 ST

SHAPES & SIZES




23.54 x 23.54 x ³/₄



17.64 x 35.35 x 3/4*

2017 PRODUCT CATALOG



SUNDECK

APPLICATIONS









WOOD FINISH




Spacers are recommended for all porcelain paver installations.




AVAILABLE COLORS


PLEASE NOTE: For vehicular applications, must be a mortar install over a concrete slab.







Origin SD 01 RD*



Spirit SD 03 RD

SHAPES & SIZES



11.73 x 47.17 x 3/4



UNICO

STEP AND COPING

SIZE*

12.99 x 23.54 x 3/4

Double sided special trim

Two installation needs, a single solution. UNICO, size 12.99" x 23.54" x 3/4", is processed on both sides, on one side it has a rounded edge and on the other a square edge.

An extremely versatile special piece, which can be used both as a step and as a special piece for swimming pools, with bullnose edge or straight edge, both colored along the side.





Ardesie* Shore AD 01



Glacier QR 01
















Ouarziti 2.0*

^{*} SPECIAL ORDER







Enjoy the benefits and beauty of porcelain pavers with these unique collections. Please allow for 8-10 weeks delivery time an all special order items. For additional information or current availability of special order items, please contact your local distributor. Enjoy stylish Italian porcelain pavers in your outdoor living spaces.

Lab 21	98
Mashup	100
Norr	102
Officine	104
Signature	106
Tribeca	108
Twenty	110
Trims and Coping	112





V2: Slight variation



V3: Moderate variation



LAB 21

CONCRETE FINISH

APPLICATIONS












SPECIAL ORDER



AVAILABLE COLORS

PLEASE NOTE: For vehicular applications, must be a mortar install over a concrete slab.







Lab_mou LB 04 ST

SHAPES & SIZES



23.54 x 23.54 x ³/₄



MASHUP

CONCRETE FINISH

APPLICATIONS











Spacers are recommended for all porcelain paver installations.

SPECIAL ORDER



AVAILABLE COLORS

PLEASE NOTE: For vehicular applications, must be a mortar install over a concrete slab.







Road MP 04 ST



Way MP 02 ST


SHAPES & SIZES







35.35 x 35.35 x ³/₄



NORR

STONE FINISH

Spacers are recommended for all porcelain paver installations.

APPLICATIONS













AVAILABLE COLORS


PLEASE NOTE: For vehicular applications, must be a mortar install over a concrete slab.







Svart RR 03 ST - STA



Vit RR 01 ST - STA

SHAPES & SIZES



23.54 x 23.54 x ³/₄



35.35 x 35.35 x ³/₄



12.99 x 23.54 x ³/₄



OFFICINE

CONCRETE FINISH

APPLICATIONS













AVAILABLE COLORS

PLEASE NOTE: For vehicular applications, must be a mortar install over a concrete slab.



Gothic OF 04 ST



Romantic OF 02 ST

SHAPES & SIZES



23.54 x 23.54 x ³/₄



SIGNATURE

WOOD FINISH





APPLICATIONS



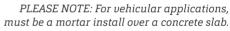


SPECIAL ORDER





AVAILABLE COLORS







Dakota SI 05 DT



Havana SI 04 DT

SHAPES & SIZES



11.73 x 47.17 x 3/4



TRIBECA

STONE FINISH













Spacers are recommended for all porcelain paver installations.

SPECIAL ORDER



AVAILABLE COLORS

PLEASE NOTE: For vehicular applications, must be a mortar install over a concrete slab.




Broadway TB 05 NAT



Greenwich TB 04 NAT



Harrison TB 02 NAT



Hudson TB 03 NAT



Watts TB 01 NAT

SHAPES & SIZES







17.64 x 35.35 x 3/4*

ALL SIZES LISTED ABOVE ARE SPECIAL ORDER ONLY. Allow for lead time. Check with your local provider for details.

^{*} Available colors: TB 03 - TB 05.



TWENTY

STONE FINISH





APPLICATIONS





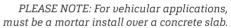










AVAILABLE COLORS










Crust TW 01 ST



Darkness TW 03 ST

SHAPES & SIZES



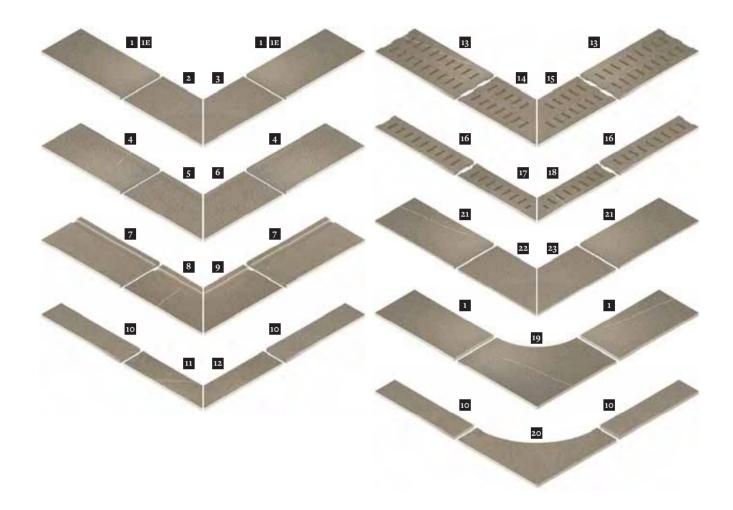
23.54 x 23.54 x ³/₄

ALL SIZES LISTED ABOVE ARE SPECIAL ORDER ONLY. Allow for lead time. Check with your local provider for details.



TRIMS AND COPING FOR POOLS

SPECIAL ORDER



- 1 Straight edge 30 12"x24"
- 1E UNICO step 12"x24"
- 2 3 LH/RD straight corner 30 12"x24"

LH/RH straight corner with UNICO step to be cut on site from a 12"x24" piece

- 4 Grate edge 12"x24"
- 5 LH corner grate 12"x24"
- 6 RH corner grate 12"x24"
- 7 Shaped edge 12"x24"
- 8 LH shaped corner 12"x24"

- 9 RH shaped corner 12"x24"
- 10 Straight edge 15 6"x24" / 8"x24"
- 11 LH straight edge 15 6"x24" / 8"x24"
- RH straight edge 15 6"x24" / 8"x24"
- 13 Grate 30 12"x24"
- 14 LH corner grate 30 12"x24"
- 15 RH corner grate 30 12"x24"
- 16 Grate 15 6"x24" / 8"x24"
- LH corner grate 15 6"x24" / 8"x24"

- 18 RH corner grate 15 6"x24" / 8"x24"
- 19 Curved corner 30 24"x24"
- 20 Curved corner 15 24"x24"
- Invisible grate 12"x24"
- LH invisible corner grate 12"x24"
- RH invisible corner grate 12"x24"


ALL SIZES LISTED ABOVE ARE SPECIAL ORDER ONLY.

Allow for lead time. Check with your local provider for details.











The Building Blocks of Greatness.

Give your garden structure and style. Create a custom fireplace, build more privacy or make additional seating with versatile freestanding and retaining wall blocks.

NEW!	Anchor Diamond 9D® Straight Face	116
NEW!	Anchor Diamond 9D® Stone Cut	118
NEW!	Anchor Diamond 9D® Stone Cut Virtual Joint	120
NEW!	Belair 2.0 Wall®	122
NEW!	Celtik® Wall Stone Cut	124
	Keystone Century Wall™	126
	Keystone Compac III Hewnstone®	128
	Keystone Country Manor®	130
NEW!	Mega-Tandem™ (MSRW)	132
NEW!	Tandem® Wall	134
NEW!	Tandem® Column Kit	136
	Weston Stone®	138



ANCHOR DIAMOND 9D® STRAIGHT FACE

FREESTANDING & RETAINING WALL

APPLICATIONS





NEW IN 2017



Please consult with your sales representative for color availability.

SHAPES & SIZES

BLOCK

WALLES OF THE PARTY OF THE PART

 $6 \times 17 \ensuremath{\,^{1}\!\!/\!_{\!\!4}} \times 12$

CAP



3 x 17 ½/12 x 10 ¾





ANCHOR DIAMOND 9D® STONE CUT

FREESTANDING & RETAINING WALL

APPLICATIONS





NEW IN 2017



Please consult with your sales representative for color availability.

SHAPES & SIZES

BLOCK

E TRUMBER

 $6 \times 17 \% \times 12$

CAP

3 x 18/12 x 13





ANCHOR DIAMOND 9D® STONE CUT VIRTUAL JOINT

APPLICATIONS





NEW IN 2017

FREESTANDING & RETAINING WALL



Please consult with your sales representative for color availability.

SHAPES & SIZES


BLOCK



CAP







BELAIR 2.0 WALL®*

FREESTANDING & RETAINING WALL

APPLICATIONS













^{*} COMING SOON! Please consult with your sales representative for color availability.

For walls over 30 inches in height, soil reinforcement is generally necessary. A qualified engineer should be consulted for design and analysis of structures.

SHAPES & SIZES

6" FREESTANDING WALL







6 x 6 x 5

6 x 10 x 5

6 x 16 x 5

6" RETAINING WALL







6 x 6 x 8

6 x 10 x 8

6 x 16 x 8

COLUMN/CORNER



6 x 16 x 8

CAP



3 x 8 x 13 ½

CAP END UNIT



3 x 8 x 13 ½

WALL END UNIT




6 x 8 x 11

U-START BASE BLOCK



3 x 8 x 12



CELTIK® WALL STONE CUT

RETAINING WALL

APPLICATIONS





NEW IN 2017







AVAILABLE COLORS







Bella



Victorian

SHAPES & SIZES

90MM CELTIK WALL









 $3\%6 \times 8\% \times 6\%$ $3\%6 \times 8\% \times 10\%6$ $3\%6 \times 8\% \times 13\%6$ $3\%6 \times 8\% \times 17\%$

135MM CELTIK WALL









5 1/16 x 8 1/8 x 6 1/8

 $5 \frac{5}{16} \times 8 \frac{7}{8} \times 10 \frac{7}{16}$ $5 \frac{5}{16} \times 8 \frac{7}{8} \times 13 \frac{9}{16}$ $5 \frac{5}{16} \times 8 \frac{7}{8} \times 17 \frac{1}{8}$

STEP-TREAD



13 ½ x 16 x 3½ 10 ½ x 16 x 3 ½

CAP



3 % x 12 x 16



KEYSTONE CENTURY $WALL^{\tiny TM}$

FREESTANDING & RETAINING WALL

APPLICATIONS











SPECIAL ORDER



Please consult with your sales representative for color availability.

SHAPES & SIZES

KEYSTONE CENTURY WALL*









SQUARE FORM CAP*



3 x 14/8 x 12

KEYSTONE HALF CENTURY WALL*









4 x 11 x 12

4 x 18 x 12

^{*} SPECIAL ORDER ONLY



KEYSTONE COMPAC III HEWNSTONE®

FREESTANDING & RETAINING WALL

APPLICATIONS











SPECIAL ORDER



Please consult with your sales representative for color availability.

SHAPES & SIZES

KEYSTONE COMPAC III HEWNSTONE*



8 x 18 x 12

* SPECIAL ORDER ONLY

FIBERGLASS ALIGNMENT PINS



½ x 5 ¼



APPLICATIONS

KEYSTONE COUNTRY MANOR®











FREESTANDING & RETAINING WALL



AVAILABLE COLORS







Bella

Sierra

Toscana

SHAPES & SIZES

3-PIECE



6 x 6/4 x 10





6 x 12/10 x 10







3 x 14 x 12




$MEGA-TANDEM^{TM}$

MASS SEGMENTAL RETAING WALL (MSRW®)

APPLICATIONS



NEW IN 2017



Please consult with your sales representative for color availability.

SHAPES & SIZES

MEGA-TANDEM



12 x 24 x 3

TANDEM CAP



15 x 24 x 3 1/4

CONNECTORS



22 % Connector Supports gravity walls up to 6'



41 % Connector Supports gravity walls up to 10'



TANDEM® WALL

FREESTANDING & RETAINING WALL

APPLICATIONS





NEW IN 2017



Please consult with your sales representative for color availability.

SHAPES & SIZES

ASHLAR UNIT 1



7 x 13 ²/₃ x 3

TANDEM CAP



15 x 24 x 3 1/4

ASHLAR UNIT 2



 $7 \times 15 \frac{2}{3} \times 3$

CONNECTING MEMBER



ASHLAR UNIT 3



7 x 18 x 3



TANDEM® COLUMN KIT

APPLICATIONS





NEW IN 2017

Tandem Column Kit designed by Belgard® provides the natural appearance of chiseled stone that will enhance any hardscape. The innovative, versatile system can be used to create attractive, easy to install and durable columns. Great for use in residential and light commercial hardscape projects.



Please consult with your sales representative for color availability.

SHAPES & SIZES

*Tandem Column Kit includes 1 COLUMN GRID & 1 BAG OF TANDEM CONNECTORS.



Column Grid Height: 42"



Connector



Tandem Column Veneer



24" x 24" Cap Unit (Sold Separately)

TANDEM® COLUMN KIT




Start with Column Grid



Use connector to attach Tandem Veneers to grid



Repeat step 2 and fill with 3/4" crushed rock until column is complete



WESTON STONE®

FREESTANDING & RETAINING WALL

APPLICATIONS













AVAILABLE COLORS







Sierra





Toscana

SHAPES & SIZES

3-PIECE MODULAR



4 x 8 x 8







4 x 16 x 8

UNIVERSAL



4 x 12 x 8







Dive into the Details.

Whether chiseled and brawny or smooth and precise, it's the finishing touches—like driveway curbs, patio steps and pool coping—that make the final statement.

	Anglia Edger®	142
	Fountain Head Coping	143
NEW!	Laguna™ Coping	144
	Marina™ 4" Coping	145
NEW!	Melville Curb	146
NEW!	RIFT Porcelain Veneer	147













AVAILABLE COLORS



SHAPES & SIZES



Toscana



Victorian

ANGLIA EDGER



SMALL RECTANGLE 8 1/8 x 5 1/4 x 8



MEDIUM RECTANGLE 10 ½ x 5 ¼ x 8



LARGE RECTANGLE $15 \% \times 5 \% \times 8$



X LARGE RECTANGLE 18 x 5 ½ x 8

FOUNTAIN HEAD COPING

COPING

APPLICATIONS









AVAILABLE COLORS



SHAPES & SIZES

FOUNTAIN HEAD COPING




LAGUNA™ COPING

POOL COPING

APPLICATIONS



NEW IN 2017



AVAILABLE COLORS







Sterling Grey

SHAPES & SIZES

LAGUNA 60 POOL



LAGUNA 80 POOL



MARINA™ 4" COPING

COPING

APPLICATIONS









AVAILABLE COLORS



SHAPES & SIZES

MARINA 4" COPING



MELVILLE™ CURB

CURBING


APPLICATIONS







NEW IN 2017



Please consult with your sales representative for color availability.

COMING SUMMER 2017

SHAPES & SIZES

MELVILLE CURB



4 % x 4 ½ x 23 %

RIFT PORCELAIN VENEER


VENEER

APPLICATIONS





NEW IN 2017



AVAILABLE COLORS



African Stone AD 03 NAT



Mountains QR 02 NAT

SHAPES & SIZES



Glacier QR 01 NAT*



River QR 04 NAT



Mantle QR 05 NAT*



Waterfall QR 03 NAT

18 x 4.125 x ³/₄


^{*} SPECIAL ORDER: QR 01 NAT, QR 05 NAT

BORDERS & BANDING

DESIGN IDEAS FOR A ONE-OF-A-KIND SPACE

Visually appealing designs and accents can add interest and depth to your outdoor living area—delineating and defining your space or sections within it.

Depending on your personal desires, you may use complementary or contrasting elements to make your space distinctively yours.











Complementary COLORS & TEXTURES

Use pavers of complementary colors and textures to create a coordinated, harmonious outdoor space. Lighter tones open up an area, while darker ones make a space feel smaller and more intimate. Add depth to your space by blending pavers of similar tones. Pair pavers in the same style for complementary textures that define outdoor sections yet offer a smooth transition from one area to another.

Contrasting COLORS & TEXTURES

Combine pavers of contrasting colors and textures to create an intricate and aesthetically appealing design. Define your space by using dark paver colors to line an area of light color, or vice versa. Add depth with contrasting textures. Use pavers of different styles to pair contrasting textures to accent your outdoor area and add visual appeal.










For more design and accent ideas visit: Belgard.com/accents





Delaxation Made Simple.

Make the outdoors a little cozier with Belgard's collection of modular pre-built outdoor kitchens and fire features. With our pre-assembled tailored designs what you see is what you get, nothing is left to chance. The modularity of the system also allows for a quicker and cleaner installation process, which means you'll be cozied up by the fire by nightfall.

Bordeaux [™] Series	152
Bristol [™] Series	153
Brighton™ Series	154
Brick Ovens	155
Tandem® Modular Grid	156
Weston Stone® Square Fire Pit	157



BORDEAUX[™] SERIES

SHAPES & SIZES

FIREPLACE 2'7"Dx4'3"Wx7'8"H





COLOR OPTIONS:

Body







Buff Midnight
Accent Options

WOOD BOXES
2'11/4"Dx3'3"Wx3'1"H
per box



GRILL ISLAND2'6"Dx5'11"Wx3'5"H



BRICK OVEN42½"Dx53¼"Wx92"H



BRISTOL[™] SERIES

SHAPES & SIZES

FIREPLACE & HEARTH

Fireplace: 3'D x 5'W x 9'3"H Hearth: 2'D x 5'W x 11"H





COLOR OPTIONS:



Ashbury Haze *Accent*



Cotswold Mist Body

Gascony Tan

Body



Brookstone Slate *Accent*

WOOD BOXES

2'4"D x 3'W x 3'3"H per box



3'D x 6'4"W x 4'4"H



4'D x 4'W x 8'5"H







BRIGHTON™ SERIES

SHAPES & SIZES

FIREPLACE
3'4"Dx4'4"Wx8'4"H



WOOD BOXES2'4"Dx2'8"Wx2'11"H
per box





COLOR OPTIONS:



Gascony Tan Body



Ashbury Haze Accent



Cotswold Mist Body



Brookstone Slate *Accent*

ELEMENTS CART TABLE TOP

BORDEAUX™

see page 152 for product dimensions



CBO AMERICANO CART

34D x 34W x 81%H









TerraCotta Stainless Dark Roast

CBO CART MODEL-750

40D x 351/2W x 81/8H



BRISTOL™

see page 153 for product dimensions







Silver Vein Copper Vein

CBO AMERICANO COUNTERTOP

34D x 34W x 381/2H



CBO COUNTERTOP MODEL-750

40D x 351/2W x 445/8H



TANDEM® MODULAR GRID











AVAILABLE COLORS







Cotswold Mist

SHAPES & SIZES

TANDEM VENEER UNITS*









CONNECTOR

MODULAR GRID

Vertical

Horizontal





*Tandem Veneer available in three sizes. See page 134 for reference. Units only available in 6" Height.

WESTON STONE® SQUARE FIRE PIT

APPLICATIONS



NEW IN 2017



AVAILABLE COLORS







Sierra



Toscana

Bella

SHAPES & SIZES

FIRE PIT UNIT



4 x 12 x 8





Sealers, Adhesives & Cleaners

Belgard® and Belgard Dealers carry a complete line of quality masonry tools and supplies, along with all the base materials needed to properly install Belgard Paving Stones and Retaining Wall Systems.

Ask your Belgard Sales Representative for a complete list of Belgard Accessories. Below is an overview of accessory options available.

- Edge Restraints
- Geogrid
- Polymeric Sand
- Retaining Wall Pins
- Cleaners
- Sealers
- Adhesives





JOINT SAND BY TECHNISEAL®

NO DUST.† NO HAZE. NO WASTE.

NextGel™ is a revolutionary technology that radically transforms the properties and behavior of jointing sand, resulting in the first ever true "no dust†", "no haze" and "no waste" sand for a fast and clean installation

NextGel's optimal strength makes it ideal for every hardscape project, including natural stone, textured or clay pavers and porcelain tiles.

- Heavy-sloped and high-traffic areas
- High-humidity areas and pool decks
- Commercial, residential and public projects
- \bullet False or wide joints from 1/16" to 4"





JOINTING MATERIAL • PAVER TREATMENT PRODUCTS

†This product contains no dust from additives.

TECHNICAL SPECIFICATIONS

EASY REFERENCE

Belgard® provides product specifications, square footage and pallet information to make planning for your project easier.

For a complete technical guide of Belgard pavers, walls and curbs visit **Belgard.com** to download a comprehensive Resource Guide.



PAVER SPECIFICATIONS

DDODUCT NAME /	LAYERS /	I NET / DALLET	LNET / DALLET	COET /	COET /
PRODUCT NAME / DIMENSIONS	PALLET	LNFT / PALLET (SAILOR)	LNFT / PALLET (SOLDIER)	SQFT / LAYER	SQFT / PALLET
BERGERAC 3 PIECE					
7 ½6 x 3 %6 x 2 3/8	-	-	-	-	-
7 ½ × 7 ½ × 2 ¾	-	-	-	-	-
7 ½ × 10 5/8 × 2 3/8	-	-	-	-	-
Total	10	-	-	11.3	113
BERGERAC LARGE SQUARE					
10 % x 10 % x 2 %	10	105	105	8.9	89
CAMBRIDGE COBBLE 2 PIECE					
6 x 3 x 2 3/8	-	40	-	2	20
6 x 6 x 2 3/8	-	200	-	10	100
Total	10	240	-	12	120
CAMBRIDGE COBBLE SQUARE, F	RECTANGLE, LARG	E RECTANGLE			
6 x 6 x 2 3/8	10	240	240	12	120
6 x 9 x 2 3/8	10	225	150	11.2	112
9 x 12 x 2 3/8	10	150	112.5	12	120
CAMBRIDGE COBBLE CIRCLE KI	Т				
6 x Variable x 2 3/8	9	-	-	-	78.5
CAMBRIDGE COBBLE OVERLAY I	PAVER TILE SQUA	RE			
6 x 6 x 1 ¾16	10	240	240	12	120
CAMBRIDGE COBBLE OVERLAY I	PAVER TILE RECTA	ANGLE			
6 x 9 x 1 ¾16	10	225	150	11.2	112
OVERLAY PAVER TILE COPING					
3 ½ x 12 x 1 ¾ 6 x 4 ¼	-	-	80	-	-
CATALINA SLATE 3 PIECE MODU	LAR				
6 x 3 x 2 3/8	-	-	-	-	-
6 x 6 x 2 ³ / ₈	-	-	-	-	-
9 x 9 x 2 3/8	-	-	-	-	-
Total	10	-	-	12	-
CATALINA SLATE 3 PIECE STON	E				
12 x 3 x 2 3/8	-	-	-	-	-
12 x 6 x 2 3/8	-	-	-	-	-
12 x 12 x 2 3/8	-	-	-	-	-
Total	10	-	-	12	-
CATALINA STONE 1 PIECE RECT	ANGLE				
6 x 9 x 2 3/8	10	225	150	11.2	112
CATALINA STONE 1 PIECE LARG	E RECTANGLE				
6 x 12 x 2 3/8	10	240	120	12	120
CATALINA STONE 1 PIECE LARG	E SQUARE				
12 x 12 x 2 3/8	10	120	120	12	120

SQFT/	UNITS /	UNITS /	UNITS /	WEIGHT /	WEIGHT /
UNIT	LAYER	PALLET	SQFT	LAYER (LBS)	PALLET (LBS)
-	-	-	-	-	-
-	-	-	-	-	-
-	-	-	-	-	-
-	-	-	-	-	2889
.765	12	120	0.7656	-	2391
.125	16	160	8	-	-
.25	40	400	4	-	
-	56	560	12	-	3203
.25	48	480	4	-	3203
.375	30	300	2.67	-	2993
.75	15	150	1.33	-	3203
					2011
-	-	-	-	-	2064
0.5	40	400	,		1505
.25	48	480	4	-	1535
.375	30	300	2.67	-	1505
.570	30	300	2.07	-	1505
-	-	-	-	-	1618
					1010
-	_	_	-	-	_
_	-	-	-	-	_
-	-	-	-	-	-
-	48	480	-	-	-
-	-	-	-	-	-
-	-	-	-	-	-
-	-	-	-	-	-
-	16	160	-	-	-
.375	30	300	2.67	-	2993
.5	24	240	2	-	3203
1	12	120	1	-	3203

PAVER SPECIFICATIONS

	İ				
PRODUCT NAME / DIMENSIONS	LAYERS / PALLET	LNFT / PALLET (SAILOR)	LNFT / PALLET (SOLDIER)	SQFT / LAYER	SQFT / PALLET
CATALINA STONE 2 PIECE					
6 x 3 x 2 3/8	-	40	-	2	20
6 x 6 x 2 3/8	-	200	-	10	100
Total	10	240	-	12	120
CATALINA STONE OVERLAY 2 P	IECE				
6 x 3 x 1 3/16	-	40	-	2	20
6 x 6 x 1 ³ / ₁₆	-	200	-	10	100
Total	10	240	-	12	120
DUBLIN COBBLE 3 PIECE MODU	JLAR				
5 ¹⁵ / ₁₆ x 3 ¹⁵ / ₁₆ x 2 ³ / ₈	-	-	-	-	-
5 ¹⁵ / ₁₆ x 5 ¹⁵ / ₁₆ x 2 ³ / ₈	-	-	-	-	-
5 ¹⁵ / ₁₆ x 8 % x 2 3/ ₈	-	-	-	-	-
Total	10	-	-	11.4	114
DUBLIN COBBLE LARGE SQUAF	RE				
8 % x 8 % x 2 %	10	150	150	10.6	106
DUBLIN COBBLE CIRCLE					
5 % x Variable x 2 %	10	-	-	-	84
HOLLAND STONE 60MM					
7 % x 3 ¹⁵ / ₁₆ x 2 ³ / ₈	10	320	160	10.4	104
HOLLAND STONE 80MM	1				ı
7 % x 3 1/8 x 3 1/8	8	288	144	12	96
LAFITT GRANA SLAB 3 PIECE	1				ı
14 % x 7 % x 2	-	-	-	-	-
14 % x 14 % x 2	-	-	-	-	-
14 % x 22 % x 2	-	-	-	-	-
Total	14	-	-	11.66	163.2
LAFITT RUSTIC SLAB 3 PIECE 1	1	1	ı		1
14 % x 7 % x 2	-	-	-	-	-
14 % x 14 % x 2	-	-	-	-	-
14 % x 22 5/16 x 2	-	-	-	-	-
Total	14	-	-	11.66	163.2
MEGA-ARBEL PATIO SLAB	10			0.7	10//
15 % x 21 x 2 %	12	-	-	8.7	104.4
MEGA-ARBEL 80MM				0.7	70.0
15 % x 21 x 3 %	9	-	-	8.7	78.3
MEGA-BERGERAC 3 PIECE					
4 3/4 x 9 7/16 x 3 1/8 9 7/16 x 9 7/16 x 3 1/8	-	-	-	-	-
14 ¾6 x 9 ¾6 x 3 ⅓8	- 0	-	-	- 11	-
Total	8	-	-	11	88

SQFT / UNIT	UNITS / LAYER	UNITS / PALLET	UNITS / SQFT	WEIGHT / LAYER (LBS)	WEIGHT / PALLET (LBS)
.125	16	160	8	-	-
.25	40	400	4	-	-
-	56	560	12	-	3203
.125	16	160	8	-	-
.25	40	400	4	-	-
-	56	560	12	-	1535
-	-	-	-	-	-
-	-	-	-	-	-
-	-	-	-	-	-
-	-	-	-	-	3068
.56	20	200	1.79	-	2892
	1				
-	-	-	-	-	2276
	1				
.22	48	480	4.5	272.5	2725
22	F./	/22	/ 5/	1	2/5/22
.22	54	432	4.54	-	3456??
-	_	_	-	_	_
-	-	-	-	-	-
-	-	-	-	-	-
-	-	-	-	-	3498
					0470
-	-	-	-	-	-
-	-	-	-	-	-
-	-	-	-	-	-
-	-	-	-	-	3498
-	6	72	-	234.92	2819
-	6	54	-	318.89	2870
-	5	40	-	-	-
-	6	48	-	-	-
-	6	48	-	-	-
-	-	-	-	402.25	3218

PAVER SPECIFICATIONS

PRODUCT NAME / DIMENSIONS	LAYERS / PALLET	LNFT / PALLET (SAILOR)	LNFT / PALLET (SOLDIER)	SQFT / LAYER	SQFT / PALLET				
MEGA-BERGERAC LARGE SQUARE									
14 ³ / ₁₆ x 14 ³ / ₁₆ x 3 ¹ / ₈	8	684	684	8.46	68				
MEGA-LAFITT 3 PIECE MODULA	R								
10 ½ x 5 ¼ x 3 ⅓	-	31.5	15.75	1.53	13.78				
10 ½ x 10 ½ x 3 ⅓	-	31.5	31.5	3.06	27.56				
10 ½ x 15 ¾ x 3 ⅓	-	59.06	39.38	5.74	51.68				
Total	9	116.31	-	10.3	92.7				
MEGA-LAFITT LARGE SQUARE									
15 ³ / ₄ x 15 ³ / ₄ x 3 ¹ / ₈	9	81.38	81.38	10.33	93				
OLD WORLD PAVER 3 PIECE MO	DULAR								
5 1/8 x 7 3/4 x 3 1/8	-	56.83	-	2.79	22.34				
5 1/8 x 10 1/4 x 3 1/8	-	82	-	4.33	34.64				
5 1/8 x 12 ¹³ /16 x 3 1/8	-	76.88	-	4.17	33.32				
Total	8	215.71	-	11.29	90.3				
URBANA STONE 3 PIECE MODUL	_AR								
7 % x 3 ¹⁵ / ₁₆ x 2 ³ / ₈	-	60	30	1.89	18.9				
7 % x 7 % x 2 %	-	60	60	3.87	38.7				
7 % x 11 ¹³ / ₁₆ x 2 ³ / ₈	-	90	60	5.85	58.44				
Total	10	180	-	-	114.2				
URBANA STONE LARGE SQUARE	Ξ								
11 ¹³ /16 x 11 ¹³ /16 x 2 ³ /8	10	120	120	11.62	116.25				
AQUA ROC II									
4 ½ x 9 x 3 1/8	8	240	120	11.25	90				
TURFSTONE									
23 % x 15 % x 3 %	8	80	53.33	12.63	101				
24 x 16 x 3 1/8	-	-	-	-	-				

SQFT / UNIT	UNITS / LAYER	UNITS / PALLET	UNITS / SQFT	WEIGHT / LAYER (LBS)	WEIGHT / PALLET (LBS)
1.41	6	48	1.41	314.25	2514
.3825	4	36	2.61	-	-
.765	4	36	1.3	-	-
1.148	5	45	1.148	-	-
-	13	117	-	387.5	3100
1.72	6	54	1.72	377.56	3398
.28	11	88	3.63	-	-
.36	12	96	2.74	-	-
.46	9	72	2.19	-	-
-	32	256	-	371.37	2971
.21	9	90	4.55	-	-
.43	9	90	2.27	-	-
.65	9	90	1.5	-	-
-	27	270	-	269.2	2692
1	12	120	1	302.5	3025
	1	1			
.28	40	320	3.55	321.7	3217
	1				
2.67	5	40	2.67	274.38	2195
-	-	-	-	-	-

WALL SPECIFICATIONS

PRODUCT NAME	UNIT HEIGHT	UNIT WIDTH (FRONT)	UNIT WIDTH (BACK)	UNIT DEPTH	LAYERS / PALLET	LNFT / PALLET	PIECES / LAYER
ANCHOR DIAMOND 9D S	STRAIGHT FAC	E					
6 x 18 x 9	6	18	-	9	-	-	-
ANCHOR DIAMOND 9D S	STONE CUT						
6 x 18 x 9	6	18	-	9	-	-	-
ANCHOR DIAMOND 9D 5	STONE CUT VIF	RTUAL JOINT					
6 x 18 x 9	6	18	-	9	-	-	-
BELAIR 2.0 FREESTAND	ING WALL						
6 x 6 x 5	6	6	-	5	-	-	-
6 x 10 x 5	6	10	-	5	-	-	-
6 x 16 x 5	6	16	-	5	-	-	-
Total	-	_	-	-	-	-	-
BELAIR 2.0 RETAINING	WALL						
6 x 6 x 8	6	6	-	8	-	-	-
6 x 10 x 8	6	10	-	8	-	-	-
6 x 16 x 8	6	16	-	8	-	-	-
Total	-	-	-	-	-	-	-
BELAIR 2.0 WALL COLU	MN/CORNER						
6 x 16 x 8	6	16	-	8	-	-	-
BELAIR 2.0 WALL CAP (JNIT						
3 x 8 x 13 ½	3	8	-	13 ½	-	79	-
BELAIR 2.0 WALL CAP E	END UNIT						
3 x 13 ½ x 8	3	13 ½	-	8	-	24	-
BELAIR 2.0 WALL END	UNIT						
6 x 11 x 8	6	11	-	8	-	42	-
U-START BASE BLOCK							
3 ½ x 18 ½ x 12	3 ½	18 ½	-	12	-	-	-
CELTIK WALL 90MM							
17 1/8	-	-	-	-	-	39.96	4
13 %6	-	-	-	-	-	31.65	4
10 7/16	-	-	-	-	-	24.35	4
6 %	-	-	-	-	-	16.04	4
Total	-	-	-	-	7	112	16
CELTIK WALL 135MM							
17 1/8	-	-	-	-	-	28.54	4
13 %6	-	-	-	-	-	22.61	4
10 7/16	-	-	-	-	-	17.39	4
6 %	-	-	-	-	-	11.46	4
Total	-	-	-	-	5	80	16

SQFT / LAYER	SQFT / PALLET	UNITS / LAYER	UNITS / PALLET	UNITS / SQFT	UNIT WEIGHT (LBS)	WEIGHT / LAYER (LBS)	WEIGHT / PALLET (LBS)
-	28.4	_	40	-	73	-	2870
	2011		.0		7.5		2070
-	-	-	-	-	-	-	-
-	-	-	-	-	-	-	-
-	-	-	30	-	11	-	-
-	-	-	30 60	-	19 28	-	-
-	60	_	120	_	-	-	2640
-	-	-	15	-	20	-	-
-	-	-	15	-	31	-	-
-	-	-	30	-	52	-	-
-	30	-	60	-	-	-	2385
					I		
-	28.8	-	28	-	57	-	1656
-	-	-	126	-	22	-	2832
	_	_	120	_	22	_	2032
-	-	-	36	-	21	-	852
-	-	-	42	-	36	-	1772
-	86.2	-	56	-	53	-	3004
			20				
-	-	4	28	-	-	-	-
-	-	4	28	-	-	-	-
-	-	4	28	-	-	-	-
4.71	33	16	112	-	-	-	3033
-	-	4	20	-	-	-	-
-	-	4	20	-	-	-	-
-	-	4	20	-	-	-	-
-	-	4	20	-	-	-	-
7.2	36	16	80	-	-	-	3352

WALL SPECIFICATIONS

PRODUCT NAME				İ	İ			
- - - - 7 93.33 10			WIDTH	WIDTH				
Tread	CELTIK WALL CAP							
Tread		-	-	-	-	7	93.33	10
Riser	CELTIK WALL STEP							
Total	Tread	13.5	-	-	-	-	-	-
REYSTONE CENTURY WALL	Riser	10.5	-	-	-	-	-	-
8	Total	-	-	-	-	7	46.67	10
8	KEYSTONE CENTURY WA	ALL						
8		8	18	-	12	-	-	-
Total		8	11	-	12	-	-	-
KEYSTONE HALF CENTURY WALL		8	7	-	12	-	-	-
4	Total	-	-	-	-	8	-	-
4	KEYSTONE HALF CENTU	JRY WALL						
A		4	18	-	12	-	-	-
Total		4	11	-	12	-	-	-
KEYSTONE CENTURY WALL SQUARE FORM CAP 3 x 8 x 12		4	7	-	12	-	-	-
3 x 8 x 12	Total	-	-	-	-	8	-	-
KEYSTONE COUNTRY MANOR 3 PIECE	KEYSTONE CENTURY WA	ALL SQUARE F	ORM CAP					
6 14 16 10 - 37.5 6 6 10 12 10 - 27.5 6 6 6 4 6 10 - 12.5 6 Total 5 77.5 18 KEYSTONE COUNTRY MANOR CAP 3 14 8 12 10 110 12 KEYSTONE COMPAC III HEWNSTONE WALL 8 18 - 12 MEGA-TANDEM 12 24 - 3 10 96 - TANDEM WALL CAP 3.25 24 - 15	3 x 8 x 12	3	8	14	12	-	-	-
6 10 12 10 - 27.5 6 6 4 6 10 - 12.5 6 Total - - - 5 77.5 18 KEYSTONE COUNTRY MANOR CAP 3 14 8 12 10 110 12 KEYSTONE COMPAC III HEWNSTONE WALL 8 18 - 12 - - - - MEGA-TANDEM 12 24 - 3 10 96 - TANDEM WALL CAP 3.25 24 - 15 - - -	KEYSTONE COUNTRY MA	ANOR 3 PIECE						
6 4 6 10 - 12.5 6 Total - - - 5 77.5 18 KEYSTONE COUNTRY MANOR CAP 3 14 8 12 10 110 12 KEYSTONE COMPAC III HEWNSTONE WALL 8 18 - 12 - - - MEGA-TANDEM 12 24 - 3 10 96 - TANDEM WALL CAP 3.25 24 - 15 - - - -		6	14	16	10	-	37.5	6
Total 5 77.5 18 KEYSTONE COUNTRY MANOR CAP 3 14 8 12 10 110 12 KEYSTONE COMPAC III HEWNSTONE WALL 8 18 - 12 MEGA-TANDEM 12 24 - 3 10 96 - TANDEM WALL CAP 3.25 24 - 15		6	10	12	10	-	27.5	6
KEYSTONE COUNTRY MANOR CAP 3		6	4	6	10	-	12.5	6
3	Total	-	-	-	-	5	77.5	18
KEYSTONE COMPAC III HEWNSTONE WALL 8 18 - 12 - - - MEGA-TANDEM 12 24 - 3 10 96 - TANDEM WALL CAP 3.25 24 - 15 - - -	KEYSTONE COUNTRY MA	ANOR CAP						
8 18 - 12 - - - MEGA-TANDEM 12 24 - 3 10 96 - TANDEM WALL CAP 3.25 24 - 15 - - -		3	14	8	12	10	110	12
MEGA-TANDEM 12 24 - 3 10 96 - TANDEM WALL CAP 3.25 24 - 15	KEYSTONE COMPAC III F	HEWNSTONE V	VALL					
12 24 - 3 10 96 - TANDEM WALL CAP 3.25 24 - 15		8	18	-	12	-	-	-
TANDEM WALL CAP 3.25 24 - 15 - - -	MEGA-TANDEM							
3.25 24 - 15		12	24	-	3	10	96	-
	TANDEM WALL CAP							
		3.25	24	-	15	-	-	-
TANDEM WALL ASHLAR SMALL UNIT	TANDEM WALL ASHLAR	SMALL UNIT						
7 13.2		7	13.2	-	-	-	-	-
TANDEM WALL ASHLAR MEDIUM UNIT	TANDEM WALL ASHLAR	MEDIUM UNI	Г					
7 15.8		7	15.8	-	-	-	-	-
TANDEM WALL ASHLAR LARGE UNIT	TANDEM WALL ASHLAR	LARGE UNIT						
7 18.5		7	18.5	-	-	-	-	-

SQFT / LAYER	SQFT / PALLET	UNITS / LAYER	UNITS / PALLET	UNITS / SQFT	UNIT WEIGHT (LBS)	WEIGHT / LAYER (LBS)	WEIGHT / PALLET (LBS)
-	-	10	70	-	_	-	3677
		. 3	, 0				3377
-	-	-	35	-	-	-	-
-	-	-	35	-	-	-	-
-	-	10	70	-	-	-	3684
-	-	-	-	1	93	-	-
-	-	-	-	0.6	58	-	-
-	-	-	-	0.39	37	-	-
-	40	12	60	-	-	-	3640
-	-	-	-	0.5	46	-	-
-	-	-	-	0.31	29	-	-
-	-	-	-	0.19	18	-	-
	32	8	64	-	-	392	3136
-	-	-	-	-	-	-	-
3.9	19.5	6	30	1.6	-	-	-
2.9	14.5	6	30	2.18	-	-	-
1.4	7	6	30	4.8	-	-	-
8.2	41	18	90	-	-	-	4170
-	-	12	120	-	-	-	3335
					21.21		ı
-	-	-	-	-	71-76	-	-
	/ 0	,	4.0		I	20/	2007.00
-	48	6	48	-	-	396	3226.28
- 1	-		30				2920
-	-	-	JU	-	-	-	Z7ZU
0.64	-	30	-	18	-	-	-
0.04		30		10			
0.77	-	30		22	-	-	-
5.77							
0.9	-	30		25	-	-	-

WALL SPECIFICATIONS

PRODUCT NAME	UNIT HEIGHT	UNIT WIDTH (FRONT)	UNIT WIDTH (BACK)	UNIT DEPTH	LAYERS / PALLET	LNFT / PALLET	PIECES / LAYER			
TANDEM WALL ASHLAR WALL TOTAL										
	-	-	-	-	35.05	-	-			
TANDEM WALL ASHLAR	STANDARD W	ALL TOTAL								
	-	-	-	-	35.05	-	-			
TANDEM WALL ASHLAR	SMOOTH WAL	L TOTAL								
	-	-	-	-	35.05	-	-			
WESTON STONE 3 PIEC	WESTON STONE 3 PIECE MODULAR									
	4	8	6	8	-	-	6			
	4	12	10	8	-	-	6			
	4	16	14	8	-	-	6			
Total	-	-	-	-	7	126	18			
WESTON STONE UNIVERSAL										
	4	12	-	8	7	126	18			

NOTES

SQFT / LAYER	SQFT / PALLET	UNITS / LAYER	UNITS / PALLET	UNITS / SQFT	UNIT WEIGHT (LBS)	WEIGHT / LAYER (LBS)	WEIGHT / PALLET (LBS)
-	70.1	90	-	-	2082	-	2082
-	70.1	90	-	-	2082		2082
-	70.1	90	-	-	2082	-	2082
2.5	20	6	42	-	-	-	-
2	15	6	42	-	-	-	-
1.5	7	6	42	-	-	-	-
-	42	18	126	3	-	497.43	3482
6	42	18	126	3	-	571.43	4000

NOTES

N	OTES			
Г				
1				

NOTES			

Understanding the Process

Belgard® will improve the beauty and value of your home. But like any construction project, it's worthwhile to have as much information as possible before you begin the process. With that in mind, this next section is dedicated to helping you make the best decisions and understand what to expect before you get started with your project.

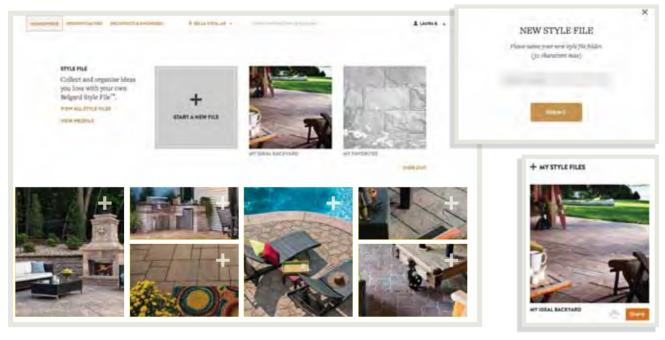


Inspiration

Every project begins with an idea, a dream. Belgard® products are designed to last the lifetime of your home, so before you begin it's important to explore the options that are available. Learn whats possible so that you can develop and nurture that dream into an outdoor space that truly mirrors your personal style.

Create Your Online Style File

With your **Belgard Style File™**, you can peruse our Belgard.com inspiration galleries to collect and organize the outdoor hardscape ideas that speak to you. Gathering images of your dream patio or outdoor space will illuminate and help define your ultimate design. Later, you can share your Style File with your contractor to bring your hardscaping ideas to life.



Create and name multiple Style Files to organize images and products in various ways. For example, make one Style File for "Fire Pit Ideas" and another for "Outdoor Kitchens", whatever is important to you. Simply click on any plus sign throughout the website to add a product or image to one of your Style Files. Every Style File can be saved online and shared through email or social media.

Looking for More Inspiration?

In addition to the Belgard Style File, Belgard provides a variety of other avenues to help nurture your dream so you can design and create the ideal outdoor living space. In addition to this catalog, Belgard offers a free Idea Book, which can be ordered from Belgard.com, that offers pages of exquisite outdoor living designs. We also invite you to visit our Pinterest and Facebook pages for a showcase of online design ideas. And for a variety of tips on both designing and living in your outdoor living space, visit the "Outdoor Living by Belgard" blog at **Belgard.com/blog**.

Outdoor Design Basics

Creating your outdoor space begins with navigating through the variety of products you have to choose from. The fun starts with narrowing those products down based on a few personal style choices to bring your ultimate product selection into focus. Below is a simple guide on what style cues to consider when choosing your hardscape products:

Colors

Pavers come in neutral and natural tones such as grays, tans, reds, ivories and blends of each. They can work to complement or harmonize with your existing color schemes. Pick what you love, but also understand your vision so you pick tones with intent.



Shapes

Paver shapes have evolved over time. Once simple rectangular stones, they now come in a wide assortment of sizes and shapes that can be mixed to look natural or to create geometric patterns. Belgard specializes in irregular shapes that combine to form a less structured stone or flagstone appearance.



Textures

Paver textures can help you subtly accent your design scheme. Our pavers come in several different textures —including smooth and contemporary options, natural stone textures and rustic antiqued textures.



Borders & Accents

Once you have selected your primary paver, don't forget to finish the space with borders and accents. You can really show your style and choose to match, complement or contrast your primary paver selection. Have fun with the process and make your space one-of-a-kind.



Visualize Your Project

Belgard's online **Project Visualizer** allows you to be your own hardscape designer. Choose from our image library of patios, driveways and walkways, or upload your own photo to experiment with paver styles and colors and explore an infinite number of design possibilities.

Option 1: Using the Image Library Select an image, then simply click

Select an image, then simply click on a paver field to highlight it and change the paver style, color or laying pattern. It's as simple as pointing and clicking, with easyto-understand navigation.

Option 2: Create Your Own Design

Upload a photo of your driveway or backyard, then follow the toolbox instructions to outline and create fields where you'd like to install pavers. Experiment with a variety of paver styles and colors, create contrasting borders, vary the laying patterns – have fun creating your own design!

Save & Share Your Designs

Additional tools allow you to save and compare different versions, as well as share your ideas through email or social media.

Ready to "Visualize" Your Backyard Makeover? Visit Belgard.com/Seeit



Project Phasing

If you have a large project and would like to phase out construction over time, be sure to plan the entire design before you get started so that you can plan for any future electrical, plumbing or drainage needs.



Belgard® Preferred Payment

Instead of phasing the project out over months or years, talk to a **Belgard Authorized Contractor or Dealer** about building now and paying later with same-as-cash financing that allows you to spread out the expenditure instead of the construction. There are often construction economies that can be achieved by doing the entire project at once, which could save you both money and time. Plus, you get to start enjoying your dream outdoor living space much sooner!

Selecting a Contractor

A hardscape project is an important investment in your home, and selecting the right contractor is a critical decision. Don't be afraid to ask a lot of questions. It's important that you get to know your contractor so that you can work together as a team to create your ideal outdoor living space.

What to Ask

- Installing hardscapes is a SPECIALIZED SKILL that requires training and experience. Inquire about specialized certifications and training from organizations like the Interlocking Concrete Paver Institute (ICPI). All **Belgard® Authorized Contractors** are required to have at least one team member who is ICPI certified and must meet annual requirements to maintain the company's "authorized" status.
- Ask for CUSTOMER REFERENCES and to see photos of past projects, both for design ideas
 and to get a sense of the contractor's level of creativity, expertise and work ethic. Ask
 for an address or two and check out the workmanship up close, with the homeowner's
 permission of course.
- Determine upfront which aspects of the project the contractor can handle. Will their team manage aspects like LANDSCAPING, PLUMBING, IRRIGATION AND LIGHTING – or will you be expected to handle this separately?
- Be sure to get a complete understanding of PAYMENT TERMS and estimated start date and turn-around time.
- It important to hire a contractor who can provide PROOF OF INSURANCE and is able to guarantee their work for a period of at least one year after the installation.

Che	ecklist for (Contractor:	
	Industry Certificati	ion (ICPI, NCMA, SRW)	Work Schedule
	Proof of Insurance		Price Estimate
	Workmanship Gua (at least one year)	rantee	Scope of Work/Contract
	Business License/ (where applicable)	Contractor's license	Referrals
	OFLGARO.	To find a Belgard Authoriz visit Belgard.com/locator	ontractor or Dealer

What to Expect

Before breaking ground, it's important to see a design sketch so that you and the contractor are both on the same page. If your contractor uses the **Belgard® Design Studio**, you can see photorealist 3-D images, which will give you an idea of how your space will look.





The Belgard Design Studio can transform photos of your space and a design sketch from your contractor into realistic imagery of your future outdoor living space, taking into account existing structures and landscaping, as well as future furniture placement and lighting. To see samples of existing 3-D designs, visit **Belgard.com/DesignStudio**.



Project Considerations & Timeline

All outdoor projects are subject to weather conditions, so even with the best plan, there could always be delays. The timeline for your hardscaping project depends on several factors including the size and scale of the project, permitting needs (which vary by municipality), and the acceptance of any community organizations, such as homeowner associations or architectural review boards. It's also a good idea to check with your contractor to ensure that all items being installed are readily available and don't require a long lead time.

All things considered, the general project should be conducted in phases, which include but are not limited to: demolition, site preparation, base material installation, bedding sand installation, hardscape installation, joint sand installation, and then followed by additional paver cleaning and sealing. Be sure to discuss any construction phases that might be disruptive to your neighbors so that you can communicate that information to them as needed.

After the installation, be sure to do a final walk-through with your hardscape contractor to ensure that everything covered in the contract is complete, and you are satisfied with the work.

Installation Process

Paver installations require that the designated area is cleared by removing any existing grass or plants and digging an area deep enough to account for the base layer, sand and pavers.



BASE

Pavers are installed on a compacted granular aggregate which should be between 4 and 6 inches deep. The depth of the base layer is influenced by the soil type and application. The base layer should be leveled and compacted firmly, and will safeguard against the pavers shifting or settling.

BEDDING SAND

Once the base is in place, a layer of sand is added and leveled or screeded. Bedding sand plays a critical role in ensuring proper interlock between the pavers and allowing for a smooth surface. Bedding sand should be at least 1-inch deep and spread evenly across the base material.

JOINT SAND

Pavers are laid on top of the leveled sand. Joint sand is then swept into the joints between the pavers, and a compactor can be used to ensure the sand is evenly distributed into the joints. Joint sand helps to further lock the pavers in place and plays a critical role in keeping debris and weeds out of the joints.

Product Quality

Belgard's manufacturing processes are world-class, using only quality materials to produce hardscapes that resist breaking and fading and will provide lasting beauty for your home. We proudly stand behind our products with a lifetime transferable limited warranty. You can relax knowing that once your Belgard® hardscape is installed by an authorized contractor, it's warrantied for as long as you own your home. The warranty can also a transferable asset when you sell your home.



Good Housekeeping Seal

Belgard is the only hardscape manufacturer to be backed by the Good Housekeeping Seal, the most recognized distinction of product quality in the home improvement industry. In addition to the limited lifetime warranty through Belgard, Good Housekeeping offers a limited two-year warranty on all products that carry the Seal.

Long Term Care & Maintenance

Even though Belgard® pavers are extremely durable and come with a lifetime structural warranty, seasonal maintenance is encouraged to preserve the beauty and integrity of your hardscape installation.

GENERAL MAINTENANCE

Clean your pavers each Spring with a coarse-bristle "stable" broom and a paver cleaner to keep them looking like new. Be careful when cleaning your Belgard pavers with power washers as the force of the spray can damage the aggregate under the paver's surface.

TECHNISFAL® CLEANERS & SEALERS

Part of the Oldcastle® family of architectural products, Techniseal has been a world leader in joint sand stabilization and paver maintenance products for over 30 years and is the preferred brand for use with Belgard pavers. Techniseal offers the ideal suite of cleaning and sealing products to ensure the lasting beauty of your Belgard installation for years to come.

RETAIN

If you love the appearance of your Belgard pavers just the way they are, we have the sealer to preserve that aesthetic and protect against stains.

ENHANCE

If you prefer the inner beauty that is revealed when your Belgard pavers get wet, we have sealers to provide that look in both matte and gloss finishes.

APPLICATION

Professional application is recommended in order to ensure the best longevity of Techniseal maintenance products. Proper surface preparation and thorough and even coverage of a sealant will guarantee the longest life possible. Reapplication should occur every 3-5 years, depending on weather, use and the sealer selected.

PERMEABLE PAVERS

Permeable pavers can be maintained in much the same way as standard pavers. The primary difference is that instead of using joint sand, permeable paver joints are filled with fine aggregate that allows rainwater to drain into the joints. If the joints have become clogged with debris, affecting water infiltration, the joints should be vacuumed and re-jointed with aggregate.





ABOUT US

At Belgard®, our uncompromising quality and craftsmanship sets the standard for hardscapes, landscape design and innovation. Our products combine weather-resistant beauty and long-lasting durability to create captivating outdoor spaces that last for decades with minimal maintenance. And our remarkably natural look and feel is unrivaled in the industry.

Since 1995, our locally made and nationally backed products have transformed thousands of residential and commercial properties across North America. With more shapes, styles and textures than any other brand, Belgard's outdoor living paving and wall products aren't just functional, they infuse outdoor spaces with distinctive atmosphere and style.

Every day, our network of Belgard Authorized Dealers and Contractors helps customers realize their outdoor dreams. And every year, we strive to improve our product and service offerings by dedicating more than 20,000 hours to research and development. By staying ahead of design trends, we are able to provide design-forward products that homeowners envision for their backyard spaces.

All of our outdoor products—when installed by a Belgard Authorized Contractor—are covered by a transferable lifetime limited warranty. That's just part of our commitment to lasting outdoor beauty.

Let today be the start of something new...

Stay connected with Belgard for design inspiration, entertaining ideas, contests, recipes and more.

Belgard.com/Enews

f Facebook.com/BelgardHardscapes

YouTube.com/BelgardHardscapes

Belgard.com/Blog

Pinterest.com/Belgard

Twitter.com/Belgard

PEACE OF MIND, GUARANTEED

Lifetime Transferable Limited Warranty

Oldcastle Architectural, Inc. ("Belgard") is proud to inform you that all of our interlocking concrete paver and retaining walls ("Products") meet and/or exceed the requirements of ASTM C-936 and ASTM C-1372. Belgard guarantees its Products against these standards for the lifetime of the Product defined by ICPI. This guarantee does not apply to splitting, chipping or other breakage that could be caused by impact, abrasion or overloading. This warranty is transferable. *The original proof of purchase is required*.

This warranty is only valid if the material is installed under the guidelines of the ICPI (www.ICPI.org), The NCMA (www.ncma.org) or the Belgard Installation Guideline Manual. Improper installation voids this warranty. This warranty is for residential applications only and does not apply to commercial applications. It is recommended that the job is installed by a Belgard Authorized Contractor who guarantees their workmanship for a minimum of 2 years from the date of install.

For warranty service, contact Belgard at 1-800-BELGARD. A service representative will investigate your claim within 10 business days. If the Belgard Product fails to meet the specifications, Belgard will replace the defective product at no charge. Color matching cannot be guaranteed. Belgard will not be responsible for any replacement labor, consequential damages or incidental damages. THIS WARRANTY GIVES YOU SPECIFIC LEGAL RIGHTS, AND YOU MAY ALSO HAVE OTHER RIGHTS WHICH VARY FROM STATE TO STATE. SOME STATES DO NOT ALLOW FOR THE EXCLUSION OR LIMITATION OF INCIDENTAL OR CONSEQUENTIAL DAMAGES, SO THE ABOVE LIMITATION OR EXCLUSION MAY NOT APPLY TO YOU.

For more information, please visit us at: **Belgard.com/GHseal** and **Belgard.com/Warranty**



BELGARD®

Superlite, An Oldcastle® Company

4223 W. Highland Ave. | Phoenix, AZ 85019 800.366.7877 | Belgard.com

© Copyright 2017 Oldcastle. All Rights Reserved. BEL16-341

